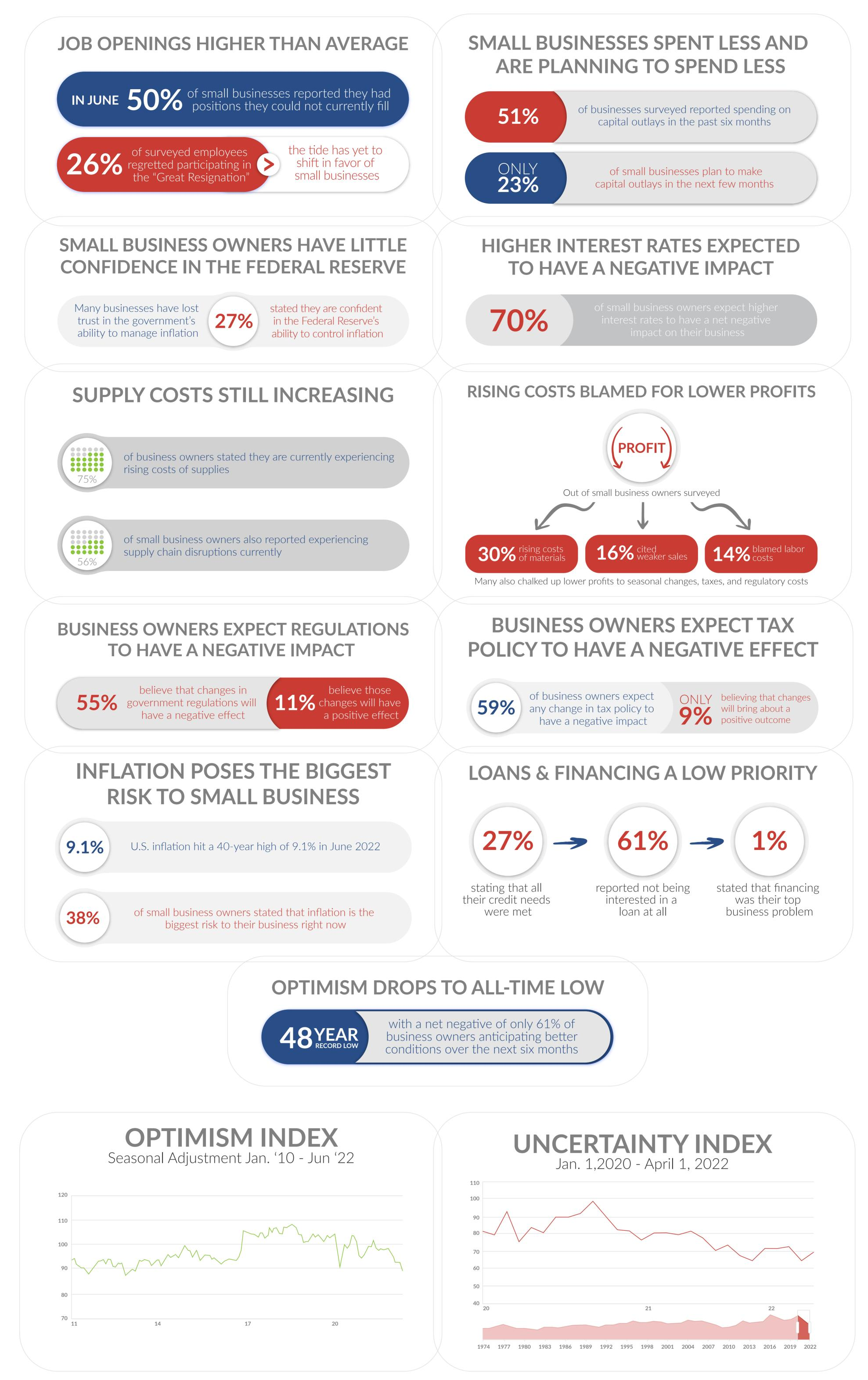
National Business Capital's Q2 2022 Small Business Growth Index

SMALL BUSINESS INSIGHTS & TRENDS

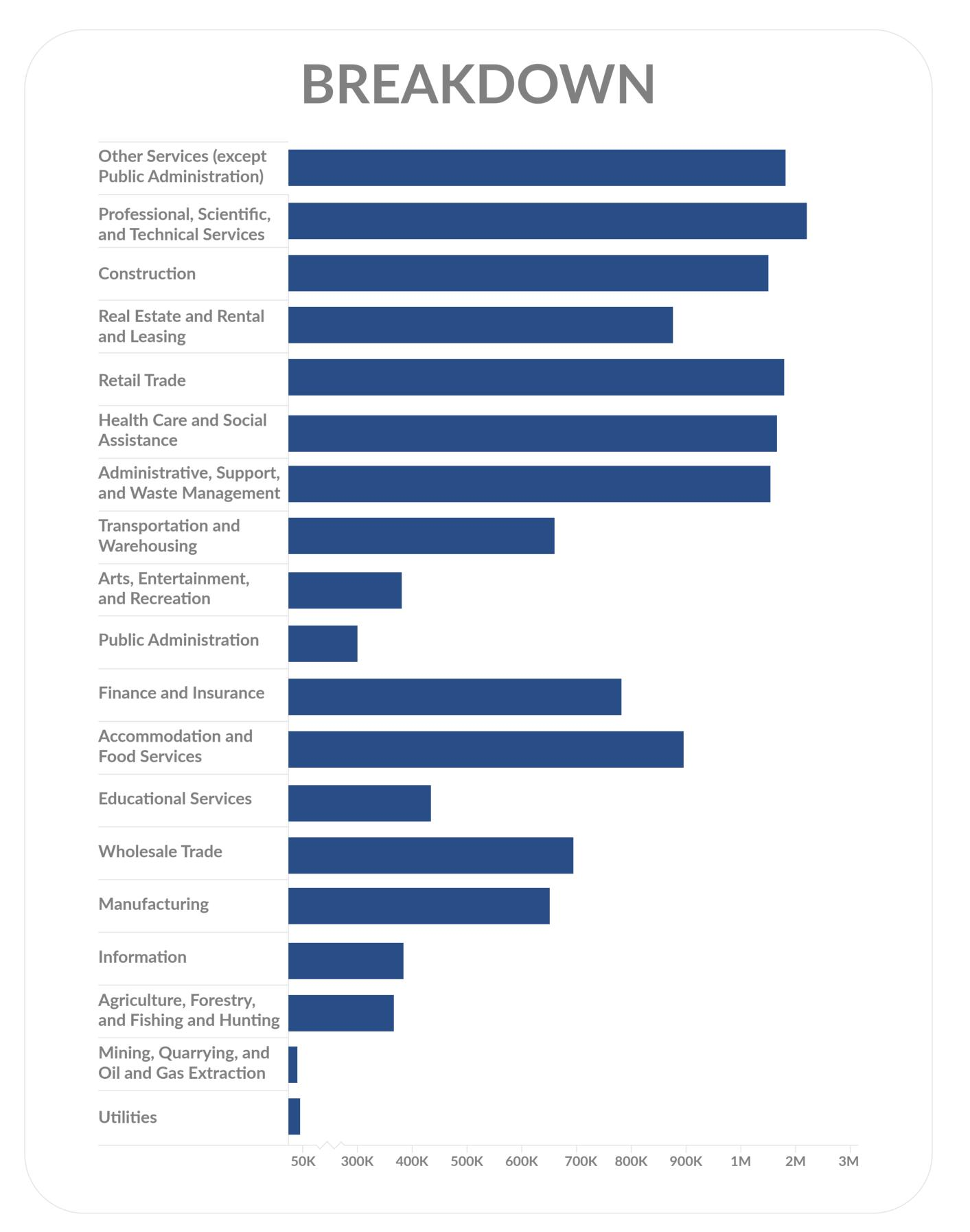


SMALL BUSINESS ADMINISTRATION LOANS

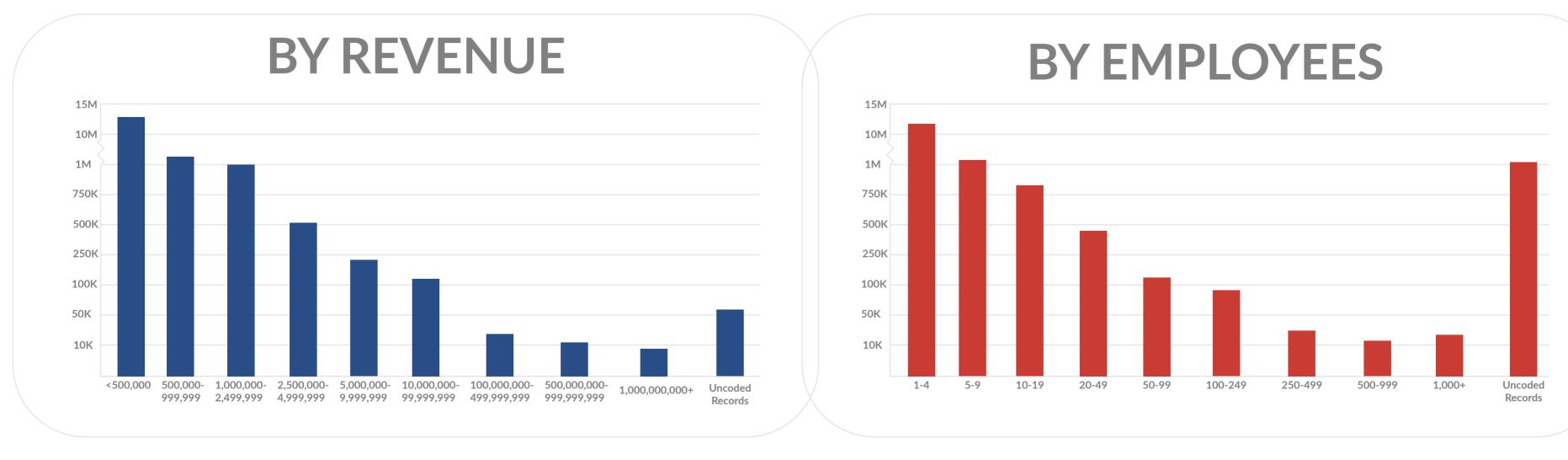


34,057 Loans

NUMBER OF FIRMS BY INDUSTRY



TOTAL AMOUNT OF BUSINESSES IN 2022



UNEMPLOYMENT BY STATE

	APRIL	MAY	JUNE
MINNESOTA	2.2%	2.0%	1.8%
NEBRASKA	1.9%	1.9%	1.9%
NEW HAMPSHIRE	2.3%	2.1	2.0%
UTAH	1.9%	2.0%	2.0%
VERMONT	2.5%	2.3%	2.2%
SOUTH DAKOTA	2.3%	2.3%	2.3%
INDIANA	2.2%	2.2%	2.4%
KANSAS	2.4%	2.3%	2.4%
IDAHO	2.6%	2.5%	2.5%
NORTH DAKOTA	2.8%	2.6%	2.5%
ALABAMA	2.8%	2.7%	2.6%
IOWA	3.0%	2.7%	2.6%
MONTANA	2.3%	2.4%	2.6%
RHODE ISLAND	3.2%	2.9%	2.7%
FLORIDA	3.0%	3.0%	2.8%
MISSOURI	3.4%	3.1%	2.8%
VIRGINIA	3.0%	3.0%	2.8%
GEORGIA	3.1%	3.0%	2.9%
OKLAHOMA	2.7%	2.8%	2.9%
WISCONSIN	2.8%	2.9%	2.9%
MAINE	3.3%	3.2%	3.0%
WYOMING	3.3%	3.2%	3.1%
ARKANSAS	3.2%	3.2%	3.2%
SOUTH CAROLINA	3.3%	3.3%	3.2%
ARIZONA	3.2%	3.2%	3.3%

STATES WITH HIGHEST UNEMPLOYMENT

	APRIL	MAY	JUNE
DISTRICT OF COLUMBIA	5.8%	5.7%	5.5%
NEW MEXICO	5.3%	5.1%	4.9%
NEVADA	5.0%	4.9%	4.7%
ALASKA	4.9%	4.7%	4.6%
PENNSYLVANIA	4.8%	4.6%	4.5%
ILLINOIS	4.6%	4.6%	4.5%
DELAWARE	4.5%	4.5%	4.5%
NEW YORK	4.5%	4.4%	4.4%
MICHIGAN	4.3%	4.3%	4.3%
HAWAII	4.2%	4.2%	4.3%
CALIFORNIA	4.6%	4.3%	4.2%
TEXAS	4.3%	4.2%	4.1%
MARYLAND	4.2%	4.0%	4.0%
CONNECTICUT	4.4%	4.2%	4.0%
WASHINGTON	4.1%	3.9%	3.9%
OHIO	4.0%	3.9%	3.9%
NEW JERSEY	4.1%	3.9%	3.9%
MISSISSIPPI	4.1%	4.0%	3.8%
LOUISIANA	4.1%	4.0%	3.8%
MASSACHUSETTS	4.1%	3.9%	3.7%
KENTUCKY	3.9%	3.8%	3.7%
WEST VIRGINIA	3.6%	3.5%	3.6%
OREGON	3.7%	3.6%	3.6%
NORTH CAROLINA	3.4%	3.4%	3.4%
COLORADO	3.6%	3.5%	3.4%
TENNESSEE	3.2%	3.3%	3.3%

